

IDC SC13 Breakfast Briefing

November 2013

Earl Joseph, IDC ejoseph@idc.com

Steve Conway sconway@idc.com

Chirag Dekate cdekate@idc.co

IDC Has >1,000 Analysts In 52 Countries





© 2013 IDC

IDC's HPC Team



Earl Joseph

IDC HPC research studies, HPC User Forum and strategic consulting

Steve Conway

Strategic consulting, HPC User Forum, market trends, Big Data

Chirag Dekate

HPC QView, technology trends, Big Data, innovation awards program

Lloyd Cohen

HPC market analysis, data analysis and workstations

Mike Thorp

Government account support and special projects

Kurt Gantrish

IDC Government Insights

Charlie Hayes

Government HPC issues, DOE and special studies

Mary Rolph

HPC User Forum conference planning and logistics



About IDC: IDC HPC Activities



- Track all HPC servers sold each quarter
- 4 HPC User Forum meetings each year
- Publish 45 plus research reports each year
- Visit all major supercomputer sites & write reports
- Assist in collaborations between buyers/users and vendors
- Assist governments in HPC plans, strategies and direction
- Assist buyers/users in planning and procurements
- Maintain 5 year forecasts in many areas/topics
- Conduct special research studies

Presentation Topics

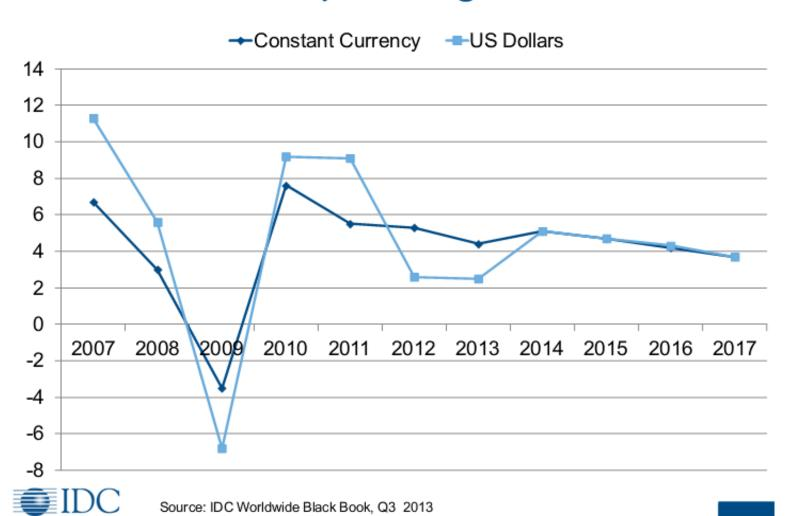


- General economic trends
- HPC market results and forecasts
 - Early results from 30,000 micro HPC surveys
- New IDC Pulse panel
- High Performance Data Analysis (HPDA) update
- New ROI report and model
- Multiclient study highlights
- HPC User Forum update
- Innovation award winners





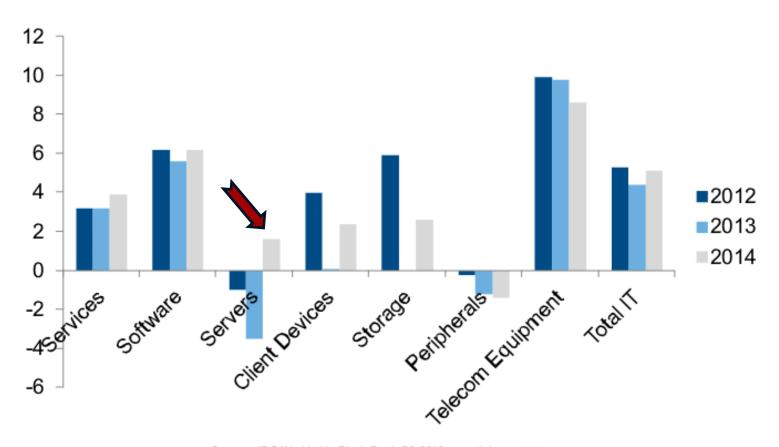
Worldwide IT Spending (% growth, total IT spending)



© 2013 IDC



Worldwide IT Spending Growth

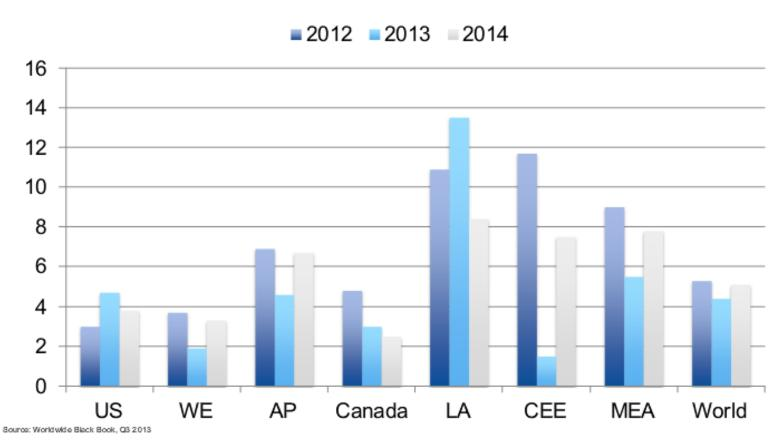




Source : IDC Worldwide Black Book Q3 2013; growth in constant currency



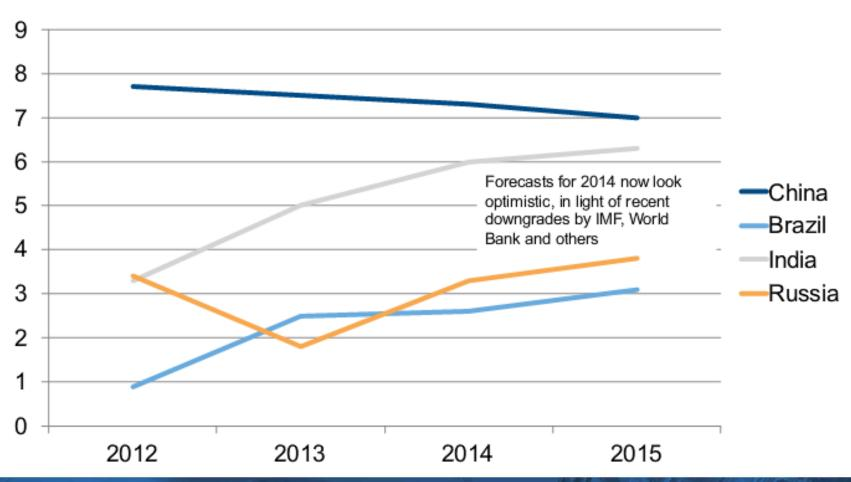
Regional IT Growth (%)







BRIC GDP Growth (% Real)





HPC Market Update and Trends



Top Trends in HPC



The global economy in HPC is growing again:

- 2011: grew 8.4% to reach \$10.3 billion
- 2012: HPC revenue exceeded \$11B
- From our micro-surveys → 1Q13 -- The lower half of the market is growing well again

Ongoing challenges for datacenters

- Power, cooling, real estate, system management
- Storage and data management continue to grow in importance

Software hurdles continue to grow
The worldwide Petascale/Exascale Race is at full speed
Big Data and accelerators are hot new technologies
HPC Cloud computing is growing slowly, steadily

2014 Hot Topics in HPC: IDC HPC Research Areas



Potentially Disruptive Trends and Technologies

- Growing need to demonstrate/quantify ROI and innovation
- Rise in industrial partnership programs
- Proliferation of High Performance Data Analysis (Big Data using HPC)
- New processors, co-processors and accelerators
- New memory & I/O solutions (flash/SSDs, in-memory processing, etc.)
- New software solutions
- Government programs to help bring to market new capabilities

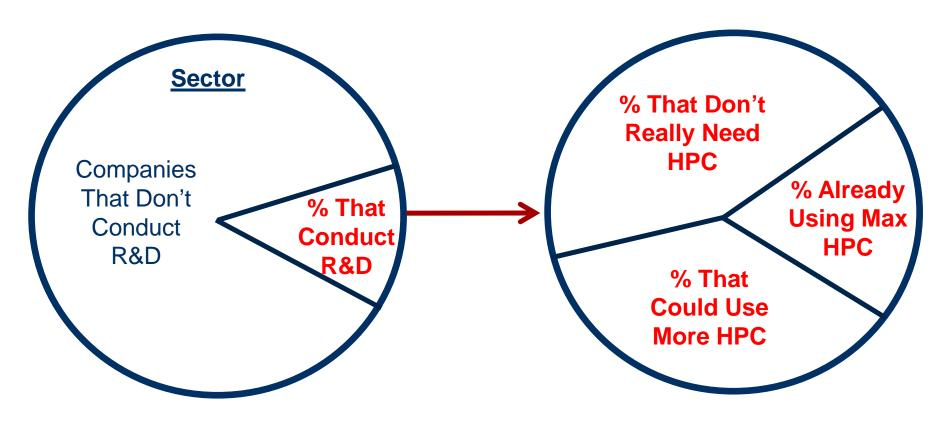
Special HPC Research Areas & Reports:

- Updating of IDC HPC competitive segments
- End-user based MCS reports: clusters, processors, accelerators, storage, interconnects, system software, and applications
- Emerging markets including China, Russia, Korea, Latin America, etc.
- Pioneering research on ROI from investments in HPC
- SMB and SMS research
- The HPC Innovation Award program
- The evolution of clouds in HPC
- Scaling of software issues and solutions
- Worldwide exascale initiatives

Research Overview – Parameters Being Collected to Tie to Broader Economic Reports



For each sector we need 4 basic ratios



Note: IDC has conducted over 30,000 light phone calls for this data. We will likely require 5x to 10x more surveys

HPC WW Market Trends (\$K): By Competitive Segments



	2010	2011	2012	1H2013	2012/ 2011
Supercomputers	3,475,577	4,370,194	5,654,960	1,725,756	29.4%
Divisional	1,268,735	1,236,684	1,216,187	702,067	-1.7%
Departmental	3,342,747	3,467,271	2,979,230	1,853,790	-14.1%
Workgroup	1,411,264	1,225,910	1,247,366	809,349	1.8%
Total	9,498,323		11,097,743		

HPC WW Market Trends: By System Units Sold



	2010	2011	2012	1H2013	2012/ 2011
Supercomputers	2,560	2,908	2,400	748	-17.5%
Divisional	3,914	3,724	3,663	2,189	-1.6%
Departmental	20,382	20,625	16,981	11,048	-17.7%
Workgroup	92,988		81,104		-3.8%
Total	119,844	111,551	104,148		-6.6%

HPC WW Market Trends (\$K): By OEM



	2011	2012	1H2013
IBM	3,362,098	3,551,723	1,563,771
HP	3,307,427	3,419,554	1,573,560
Dell	1,493,289	1,493,172	737,733
Cray	155,620	353,800	122,220
SGI	225,741	274,693	216,743
Fujitsu	120,351	686,657	65,139
NEC	84,141	64,112	37,106
Appro	135,360	111,648	_
Dawning	102,923	115,359	74,906
Bull	327,536	60,494	40,049
Other	847,140	966,531	659,736
Total	10,300,058	11,097,743	5,090,962

GDP, Supercomputers and HPC



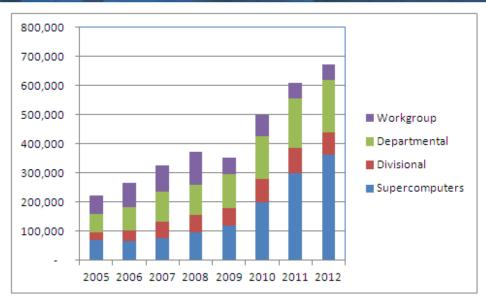
TABLE 45

GDP And Supercomputer Spending By Country, Sorted By GDP

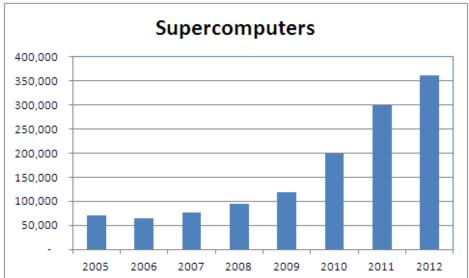
	GDP (1)	Average Supercomputer Sales Over Last Five Years (2)	Supercomputers As A Percentage Of GDP	Average 5 year HPC Spending	HPC As A Percentage Of GDP
U.S.	14,270,000	1,276,067	0.0089%	4,464,817	0.0313%
Japan	5,049,000	278,385	0.0055%	651,126	0.0129%
China	4,758,000	67,836	0.0014%	278,480	0.00599
Germany	3,235,000	203,245	0.0063%	761,309	0.02359
France	2,635,000	142,209	0.0054%	517,170	0.01969
U.K.	2,198,000	129,384	0.0059%	478,353	0.02189
Italy	2,090,000	76,751	0.0037%	338,661	0.01629
Spain	1,466,000	37,690	0.0025%	138,984	0.00959
Russia	1,255,000	30,371	0.0024%	75,720	0.00609
India	1,243,000	19,627	0.0016%	74,780	0.00609
Australia	920,000	55,411	0.0060%	238,900	0.02609
Korea	800,300	59,305	0.0074%	284,705	0.03569
Switzerland	484,100	24,144	0.0050%	94,481	0.01959
Sweden	397,700	21,314	0.0054%	75,043	0.01899
Hong Kong	208,800	15,491	0.0074%	67,547	0.03249

China Supercomputer Growth





 The China HPC market wasn't impacted by the recession, and is well under way to reach \$1 billion



 The China supercomputer segment grew the most heavily since 2007

HPC Forecasts: By Competitive Segment





HPC Forecasts (\$K): By Verticals/Application Areas



	2012	Est. 2013	2017	CAGR (12-17)
Bio-Sciences	\$1,199,980	\$1,267,745	\$1,839,750	8.9%
CAE	\$1,164,471	\$1,220,781	\$1,832,921	9.5%
Chemical Engineering	\$182,006	\$189,902	\$262,116	7.6%
DCC & Distribution	\$585,696	\$621,945	\$910,431	9.2%
Economics/Financial	\$316,397	\$339,485	\$499,871	9.6%
EDA/IT/ISV	\$624,696	\$687,245	\$1,028,523	10.5%
Geosciences and Geo- engineering	\$707,869	\$706,911	\$958,673	6.3%
Mechanical Design and Drafting	\$55,531	\$61,482	\$86,430	9.3%
Defense	\$1,129,225	\$1,104,015	\$1,511,223	6.0%
Government Lab	\$2,396,806	\$2,279,607	\$2,990,083	4.5%
University/Academic	\$2,058,774	\$2,029,805	\$2,737,149	5.9%
Weather	\$486,467	\$476,181	\$642,012	5.7%
Other	\$189,823	\$151,927	\$141,563	-5.7%
Total Revenue	\$11,097,742	\$11,137,031	\$15,440,744	6.8%

© 2013 IDC

The HPC Market Beyond The Servers: The Broader HPC Market



Worldwide HPC Compute, Storage, Middleware, Application and Service Revenues (\$M)

	2011	2012	2017	CAGR (12-17)
Server	10,300	11,098	15,441	6.8%
Storage	3,664	4,059	6,008	8.2%
Middleware	1,147	1,254	1,568	4.6%
Applications	3,370	3,621	4,837	6.0%
Service	1,801	1,877	2,368	4.8%
Total	20,282	21,909	30,223	6.6%



IDC WORLDWIDE HPC END-USER MULTI-CLIENT STUDY (2013)

Six Topical Reports:

- Industries/applications/workloads report
- System software and middleware report
- Storage and interconnect report
- Processors/co-processors/accelerators
- High performance data analysis
- Cloud computing



IDC HPC End-User MCS Study: Study Background




- Surveys were conducted from January to May 2013
- The sample represents 905 installed HPC systems across 139 sites around the world

Sector/Industry	Percentage
Government	7.9%
Education/Academia	41.7%
a. Energy, petroleum, oil and gas	2.9%
b. Chemical	0.7%
c. Pharmaceutical, life sciences, healthcare	2.2%
d. Financial or economic modeling and BI	20.1%
e. Manufacturing	10.8%
f. IT, electronics and telecommunications	4.3%
g. Transportation and logistics	2.9%
h. Entertainment	2.2%
i. Other	4.3%

2013 MCS Report Highlights: Industries/Applications/Workloads





Scaling remains a major issue:

- 13.3% of the codes are running on 1 core
- 64.4% of the codes are running on 1 node or less
- Only 5.2% of codes run on >1,000 cores
- Only 0.9% of codes run on >10,000 cores

IDC forecasts that HPC software applications spending will reach \$4.8 billion in 2017

2013 MCS Report Highlights: System Software & Middleware Report





SPECIAL STUDY

IDC HPC End-User Special Study of System Software and Middleware in Technical Computing

Chirag Dekate, Ph.D.

Steve Conway

IDC OPINION

This Special Study is the third edition of IDC's high-performance computing (HPC) end user-based tracking of middleware and other system software that are used and desired in the HPC marketplace. The requirements for HPC systems, including middleware and other system software requirements, are primarily driven by end-user application requirements and the effective execution of end-user scenarios, although costs and other factors also come into play. Over the past decade, the landscape of technical computing, also called high-performance computing, has evolved rapidly through the commoditization of clusters and the more recent emergence of coprocessors and accelerators. Middleware and other system software technologies are directly impacted by these architectural changes as they play a crucial role in exposing parallelism in end-user applications. In detail:

☐ Today's compute-centric, unbalanced HPC systems are posing new challenges. for middleware and other system software. Accelerators and coprocessors are

Key Challenges:

- Increasing system sizes
- Increasing system complexity
- New environments (e.g., cloud)
- Shortage of skilled personnel

IDC forecasts that HPC system software spending will reach \$1.5 billion in 2017

© 2013 IDC

2013 MCS Report Highlights: Storage and Interconnect Report





SPECIAL STUDY

IDC HPC End-User Study of the Storage and Interconnects Used in Technical Computing

Earl C. Joseph, Ph.D. Chirag Dekate, Ph.D.

Steve Conway

IDC OPINION

This Special Study is the third edition of IDC's high-performance computing (HPC) end user-based tracking of HPC storage systems that are used and desired in the HPC marketplace. The requirements for HPC systems, including storage requirements, are driven primarily by the nature of the users' applications, though costs and other factors also come into play. For decades now, but especially during the rapid rise of clusters since 2002, HPC vendors and users have aggressively advanced the processor peak performance of their systems while paying less attention to HPC storage and I/O capabilities. The areal densities of magnetic disks have increased dramatically, but improvements to disk I/O performance and access density have greatly lagged behind advances in disk capacity and processor speeds. And as HPC users have deployed ever-larger parallel servers for their application workloads, this fundamental imbalance — the gap between the server and storage sides of HPC — has grown worse. As a result, today, storage and data management are major issues for many HPC users. In detail:

Storage is the fastest-growing **HPC** segment

- Ethernet variants lead
- InfiniBand is a strong second

IDC forecasts that storage & interconnect spending will reach \$6.0 billion in 2017

This equals the value of the HPC server market in 2000

© 2013 IDC

2013 MCS Report Highlights: Processors, Coprocessors, Accelerators





SPECIAL STUDY

IDC HPC End-User Special Study of Processors Used in Technical Computing

Earl C. Joseph, Ph.D. Chirag Dekate, Ph.D.

Steve Conway

IDC OPINION

This Special Study is part of the third edition of IDC's high-performance computing (HPC) end user-based tracking of clusters and other server systems that are used and desired in the HPC marketplace. During the 2000–2010 decade, clusters based on standard x86 processors became the dominant species of HPC systems, based primarily on their compelling price/performance. Standard x86 processors have maintained their market dominance by proving that they can effectively run most HPC problems. But x86 processors are not adept at handling all of the data-level parallelism that resides within many HPC problems. This gap in x86 design coverage has created an opportunity for alternative processors to enter the HPC market and gain ground, typically as adjuncts to rather than replacements for x86 processors. The leading coprocessors and accelerators used in conjunction with x86 base processors are general-purpose graphic processing units (GPGPUs) from NVIDIA Corp. and Intel Xeon Phi coprocessors. Field programmable gate arrays (FPGAs) are another important but less frequent alternative. A separate development in the

Coprocessor/accelerator use is growing fast

- 2011: 28.2% of sites and 1.0% of processor parts
- 2013: 76.9% of sites and 3.4% of processor parts
- Still used more often for experimentation than production

CPUs from the embedded world are arriving (Atom, ARM)

Indigenous processor initiatives in Asia

2013 MCS Report Highlights:

High Performance Data Analysis (HPDA)





SPECIAL STUDY

IDC HPC End-User Special Study of High-Performance Data Analysis (HPDA): Where Big Data Meets HPC

Steve Conway Earl C. Joseph, Ph.D. Chirag Dekate, Ph.D.

IDC OPINION

This study is part of the third edition of IDC's end-user special study of the worldwide high-performance computing (HPC) market. IDC coined the term high-performance data analysis (HPDA) to refer to data-intensive ("Big Data") workloads that require or benefit greatly from HPC resources, even though not all HPDA beneficiaries consider themselves HPC users. These workloads include established data-intensive simulations and newer advanced analytics problems. The common denominator for HPDA problems is a degree of algorithmic complexity that is atypical for operational business workloads. Findings include:

Especially during the rapid rise of clusters since 2002, HPC vendors have aggressively advanced the processor peak performance of their systems while paying less attention to data-intensive applications, HPC storage, and I/O capabilities. The areal densities of magnetic disks have increased dramatically, but improvements to disk I/O performance and access density have greatly langed behind advances in disk capacity and processor speeds. And as HPC

HPDA is becoming pervasive

- 67% of surveyed sites run HPDA workloads
- On average, HPDA workloads consume 30% of compute cycles

IDC forecasts robust HPDA growth

- HPDA server revenue will grow from \$748.8M in 2012 to \$1.4B in 2017
- HPDA storage revenue will approach \$1B in 2017

2013 MCS Report Highlights: Cloud Computing





SPECIAL STUDY

IDC HPC End-User Special Study of Cloud Use in **Technical Computing**

Earl C. Joseph, Ph.D. Chirag Dekate, Ph.D.

Steve Conway

IDC OPINION

This study is the third edition of IDC's high-performance computing (HPC) end userbased tracking of cloud computing systems that are used and desired in the HPC marketplace. The requirements for HPC systems, including cloud computing requirements, are driven primarily by the nature of the users' applications, though costs and other factors also come into play. In detail:

- Cloud computing adoption in high-performance computing has been growing at a slow but steady pace. The proportion of sites exploiting cloud computing to address parts of their HPC workloads rose from 13.8% in the 2011 version of this study to 23.5% in 2013, with public and private cloud use about equally represented among the 2013 sites.
- Most public clouds soliciting HPC workloads today are designed to effectively support jobs without meaningful communication and I/O needs. Naturally, public clouds are increasingly attracting these "low hanging" jobs and will attract more communications-intensive jobs when public clouds become better equipped to

HPC Cloud Computing Is Growing Steadily

- From 13.8% of sites in 2011 to 23.5% in 2013
- Private and public cloud computing about equally represented



New HPC & HPDA Technical Computing Pulse Panel



New IDC HPC Pulse Panel Capability



A new IDC capability (available now)

- Rapid answers to urgent questions about the HPC, HPDA markets: new trends, new technologies, emerging markets
- Rifle-shot probes: 3-6 weeks, vs. several months for full-out studies
- IDC developed this capability for key clients
- Many successful Pulses carried out over past 6 months

Methodology: the Pulse panel

- Highly qualified, representative panel of 500+ HPC/HPDA technical experts, funders, buyers, and end-users already in the program
- To develop and qualify the panel, IDC has contacted 30,000 scientists and engineers around the world. Will grow to 100,000.
- Primarily web-based

Example: HPDA Pulse (Highlights)



Pulse conducted Sept/Oct 2013

- Only panelist organizations that use HPDA (Big Data on HPC)
- 62.2% have access to supercomputerclass systems (>\$500,000)
 - Respondents also included many SMEs
- IIIS III OHIII 45.9% consider HPDA jobs "very critical" to their missions
- 46.6% have near-real time HPDA requirements (few seconds to few minutes)
 - 19.2% real time to a few seconds
 - 27.4% within a few minutes



HPDA Update



High Performance Data Analysis

- Needs HPC resources
- Intelligent questions / smart algorithms)
- Often near-real time

- Search & pattern discovery
- Simulation & analytics
- Also iterative methods
- Established HPC users + new commercial users
- The 4 V's: volume, variety, velocity, value
- Partitionable & non-partitionable problems
- Regular and irregular data patterns

HPC Adoption Timeline (Examples)







































GEICO











1960

1970

1980

1990

2000

2012

© 2013 IDC

HPDA User Talks: HPC User Forums, UK, Germany, France, China, U.S.



HPC in Evolutionary Biology, Andrew Meade, University of Reading

HPC in Pharmaceutical Research: From Virtual Screening to All-Atom Simulations of Biomolecules, Jan Kriegl, Boehringer-Ingelheim

European Exascale Software Initiative, Jean-Yves Berthou, Electricite de France

Real-time Rendering in the Automotive Industry, Cornelia Denk, RTT-Munich

Data Analysis and Visualization for the DoD HPCMP, Paul Adams, ERDC

Why HPCs Hate Biologists, and What We're Doing About It, Titus Brown, Michigan State University

Scalable Data Mining and Archiving in the Era of the Square Kilometre Array, the Square Kilometre Array Telescope Project, Chris Mattmann, NASA/JPL

Big Data and Analytics in HPC: Leveraging HPC and Enterprise Architectures for Large Scale Inline Transactional Analytics in Fraud Detection at PayPal, Arno Kolster, PayPal, an eBay Company

Big Data and Analytics Vendor Panel: How Vendors See Big Data Impacting the Markets and Their Products/Services, Panel Moderator: Chirag Dekate, IDC

Data Analysis and Visualization of Very Large Data, David Pugmire, ORNL

The Impact of HPC and Data-Centric Computing in Cancer Research, Jack Collins, National Cancer Institute

Urban Analytics: Big Cities and Big Data, Paul Muzio, City University of New York

Stampede: Intel MIC And Data-Intensive Computing, Jay Boisseau, Texas Advanced Computing Center

Big Data Approaches at Convey, John Leidel

Cray Technical Perspective On Data-Intensive Computing, Amar Shan

Data-intensive Computing Research At PNNL, John Feo, Pacific Northwest National Laboratory

Trends in High Performance Analytics, David Pope, SAS

Processing Large Volumes of Experimental Data, Shane Canon, LBNL

SGI Technical Perspective On Data-Intensive Computing, Eng Lim Goh, SGI

Big Data and PLFS: A Checkpoint File System For Parallel Applications, John Bent, EMC

HPC Data-intensive Computing Technologies, Scott Campbell, Platform/IBM

The CEA-GENCI-Intel-UVSQ Exascale Computing Research Centre, Marie-Christine Sawley, Intel

IDC HPDA Server Forecast



- Fast growth from a small starting point: \$1.2B by 2016)
- HPDA ecosystem >\$2B in 2016

TABLE 2

IDC Worldwide High Performance Data Analysis (HPDA) Server Revenues (\$ Millions)

	2009	2010	2011	2012	2013	2014	2015	2016	CAGR '11-'16
WW HPC Server Sales	8,637	9,498	10,300	11,098	11,397	12,371	13,485	14,621	7.3%
WW HPDA Server Sales	535	603	673	744	786	881	1,109	1,253	13.3%
HPDA Portion	6.2%	6.3%	6.5%	6.7%	6.9%	7.1%	8.2%	8.6%	5.6%

Source: IDC 2013

IDC HPDA Storage Forecast



Storage is the fastest-growing HPC market (8.4%) CAGR, 2011-16) and HPDA storage will grow even faster (18.1% CAGR).

TABLE 2

Worldwide High-Performance Data Analysis Storage Revenue, 2009–2016 (\$M)

	2009	2010	2011	2012	2013	2014	2015	2016	2011–2016 CAGR (%)
HPC storage	3,023.0	3,325.9	3,761.5	4,194.0	4,349.8	4,739.1	5,163.2	5,625.3	8.4
Share as total HPC server revenue (%)	35.0	35.0	36.5	37.8	38.2	38.3	38.3	38.5	1.0
HPDA storage	262.2	301.5	343.0	387.0	432.2	519.9	676.5	789.5	18.1
Big Data attach rate (%)	49.0	50.0	51.0	52.0	55.0	59.0	61.0	63.0	4.3

Source: IDC, 2013

IDC 2013 Worldwide HPC End-User Study: HPDA Top Findings





- 67% of the sites perform HPDA work (dataintensive simulation and/or advanced analytics).
- On average, HPDA consumes 30% of compute cycles.
- Major pain points worth 10-15% premium pricing:
 - Higher-performance interconnects between nodes
 - Higher-performance external
 I/O and storage

Big Science: Big Data Challenges Are Growing...











- How do we handle 700 TB/sec of data coming off the wire when we actually have to keep it around?
 - Required by the Square Kilometre Array
- Joe scientist says I've got an IDL or Matlab algorithm that I will not change and I need to run it on 10 years of data from the Colorado River Basin and store and disseminate the output products
 - Required by the Western Snow Hydrology project
- How do we compare petabytes of climate model output data in a variety of formats (HDF, NetCDF, Grib, etc.) with petabytes of remote sensing data to improve climate models for the next IPCC assessment?
 - Required by the 5th IPCC assessment and the Earth System Grid and NASA
- How do we catalog all of NASA's current planetary science data?
 - Required by the NASA Planetary Data System

Image Credit: http://www.jpl.nasa.gov/news/news.cfm?release=2011
Technology. US Government Sponsorship Acknowledged.



Anomaly Detection / Remediationvia Pattern Discovery

- Fraud/errors
- Identity resolution
- Anti-terrorism, anti-crime
- Cyber security



U.S. Postal Service







Total Revenue Protection Program

- Processing Requirements
 - Rate
 - 4 billion mail scans per day peak (74,000 per second)
 - Geographic Scope
 - Incoming mail from 275 Processing and Distribution Centers
 - Outgoing mail to 33,000 postal operated facilities
 - Objective
 - To find, track and reject mail pieces due to:
 - Duplicate postage
 - Short Pay
 - Ineligible Discounts



© 2010. The Copyright in this document belongs to FedCentric Technologies LLC and no part of this document should be used or copied without their prior written permission.

U.S. Postal Service





Why Real Time Fraud Detection?

Save time... print your postage online.

Print exact postage for letters and packages using just your PC and printer.



Print Postage Stamps

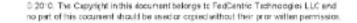
- Print any denomination
- Use for letters or packages
- · Never run out of stamps again



Stamps.com... Your own personal Post Office open 24 hours a day.

Developed in conjunction with the United States Postal Service,™ Stamps.com is a revolutionary software-based service that allows you to calculate and print official USFS postage right from your PÖ.

NO ADDITIONAL HARDWARE REQUIRED. Stamps.com even keeps track of all your postal spending using your client codes, and can even recommend optimal delivery methods, formats and more. Plus, Stamps.com gives you postage discounts you can't even get at the Post Office or with a postage meter.





U.S. Postal Service





TRP Results using MCDB &TimesTen

Pre-MCDB

- 509 row inserts per second (RIPS)
- Direct path load option a partial solution (2000 RIPS)
- 275 Million Transactions per 15 hour processing window created backlog during peak processing windows
- Revenue Protection performed as a batch data warehouse process, run 3 -12 hours after Mailpiece scan

With MCDB Deployed

- 190,222 RIPS (3 Threads)
- 1,091,018 RIPS (18 Threads)
- Processed 4 B Transactions in less than 6 hours
- Revenue Protection is performed in real-time upon first scan

MCDB = memory-centric database

© 2010. The Copyright in this document belongs to FedCentric Technologies LLC and. no part of this document should be used or copied without their prior written permission

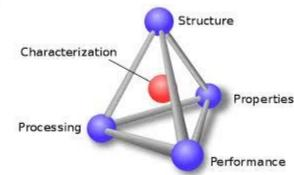




Life Sciences / Materials Science

- Drug discovery
- Genome mapping/comparison
- Health care management
- Personal / outcomes-based medicine
- Materials science





© 2013 IDC

Schrödinger: Cloud-based Lead Discovery for Drug Design



Metric from March, 2012	Count
Compute Hours of Work	109,927 hours
Compute Years of Work	12.55 years
Total # Cores/Servers	51132 cores, 6742 servers
Infrastructure Value	~ \$20,000,000 (£12,500,000)
AWS Regions	All (7: us-east, us-west1, us- west2, eu-west, sa-east, ap- northeast, ap-southeast)

Using CycleCloud & AWS: Impossible run in 3 hours for \$4,828/hr Today's pricing < \$1,000/hr (£625/hr)




Genome Sequencing/Analysis



Shotgun genomics

- Collect samples
- Extract DNA
- Feed into sequencer
- Computationally analyze
- A lab can generate ~100
 Gbp in ~1 week for \$10k
 (£6.3K)



Real-World Use Cases

- Real-time pathogen analysis
- Cancer genome analysis => diagnosis & treatment
- Drug resistance in HIV
- Gene expression analysis in agricultural animals
- Microbial community change in response to agriculture or global climate change
- Gene discovery & genome sequencing in non-model organisms

Courtesy Titus Brown, Michigan State University

Outcomes-Based Medical Diagnosis and Treatment Planning




- Enter the patient's history and symptomology.
- While patient is still in the office, sift through millions of archived patient records for relevant outcomes.
- Provider considers the efficacies of various treatments for "similar" patients (but is not bound by the findings).
- Ergo, this functions as a powerful decision-support tool.

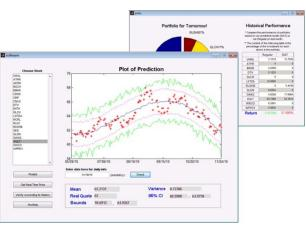
Benefits: better outcomes + rein in costly outlier practices

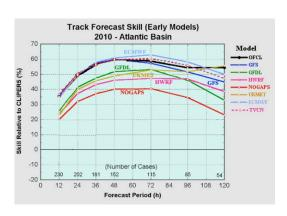


Iterative Methods (Cumulative Data)

- Parametric modeling (product design)
- Stochastic modeling (financial)
- Ensemble modeling (weather/climate)







Summary: HPDA Market Opportunity



- HPDA: simulation + newer high-performance analytics
 - IDC predicts fast growth from a small starting point
- HPC and high-end commercial analytics are converging.
 - Algorithmic complexity is the common denominator
- **Economically important use cases are emerging**
 - Which ones will become attractive markets?
- No single HPC solution is best for all problems.
 - Clusters with MR/Hadoop will handle most but not all work (e.g., graph analysis)



A New IDC Study:

Creating Economic Models For HPC and ROI And for HPC And Innovation

Grant References



The authors thank DOE for its insights and guidance on and funding of this grant-based research project.

This study is based upon work funded by the U.S. Department of Energy Office of Science, Office of Advanced Scientific Computing Research, and the National Nuclear Security Administration, under award number DE-SC0008540.

DOE Program Managers:

Christine Chalk, 301-903-5152, christine.chalk@science.doe.gov, and Barbara J. Helland, 301-903-3127, barbara.helland@science.doe.gov, U.S. Department of Energy Office of Science, Germantown Building, 1000 Independence Avenue, S.W. Washington, D.C., 20585-1290.

and Bob Meisner in National Nuclear security Administration (NNSA).

Administrator/Contracting Officer:

Warren Riley, 630-252-2485, warren.riley@ch.doe.gov, U.S. Department of Energy Office of Acquisition and Assistance, 9800 South Cass Avenue, Argonne, Illinois, 60439

IDC Reporting:

- Principal investigator: Earl C. Joseph, Ph.D., 612-812-5798, ejoseph@idc.com
- Senior technical project manager: John Daly, 508-935-4643, jdaly@idc.com

Background: **Project Overview**



A pilot study that describes how HPC investments are related to improved economic success and increased scientific innovation

The study included creating two unique models:

- 1. A macroeconomic model which depicts how HPC investments result in economic advancements in the form of ROI, growth and jobs
- 2. An "Innovation Index" that measures and compares innovation levels, based on the level of applying HPC computing resources towards scientific and technical advancement

Nov-13

The Financial ROI Models That Were Developed



The Financial ROI models include:

- 1. ROI based on revenues/GDP generated, divided by HPC investment
- 2. ROI based on profits generated, divided by HPC investment
- 3. ROI based on jobs created (and the HPC investment required per job created)

The ROI models were tested for variances by:

- Industry sector
- Country
- Organization size

The Innovation Models That Were Developed



The Innovation models are of two main types:

- 1. Basic Research / Major Innovations
- 2. Applied Research / Incremental Innovations

These are captured as:

- Innovations in government & academia
- Innovations in industry

The Innovation models can be sorted for variances by:

- Industry sector
- Country
- Organization size
- Government, Industry and Academia

The Innovation Index Scale



- 10 = One of the top 2 to 3 innovations in the last decade
- 9 = One of the top 5 innovations in the last decade
- 8 = One of the top 10 innovations in the last decade
- 7 = One of the top 25 innovations in the last decade
- 6 = One of the top 50 innovations in the last decade
- 5 = It had a major impact and is useful to many organizations
- **4 = A minor innovation that is useful to many organizations**
- 3 = A minor innovation or only useful to 2 -3 organizations
- 2 = A minor innovation or only useful to 1 organization
- 1 = An innovation that is recognized ONLY by experts in the field

Sample Characteristics



Sample demographics:

- A total of <u>208 case study examples</u> of ROI and innovations were collected as part of the study:
 - ▶ 67 financial ROI examples
 - > 141 innovation examples
 - In addition, a large number of micro-surveys were conduct to learn key ratios in order to eventually apply the results to large economic data sets.
 - ➤ Over 30,000 scientists and engineers were contacted, with over 1,500 completing the micro-survey.

Key Findings: Primary Financial ROI Results



- 1. IDC is able to collect the required data across a broad set of organizations with enough detail to create the two economic models and the innovation index
- 2. Early results indicate very substantial returns for investments in HPC:
 - \$356 dollars on average in revenue per dollar of HPC invested.
 - \$38 dollars on average of profits (or cost savings) per dollar of HPC invested.

Key Findings: The Financial ROI Model – By Sector



3	Organization Size: People	(AII)	•				
4	Organization Size in \$M	(AII)	▼				
5	Organization Size (S,M,L)	(AII)					
6	Industry	(AII)					
7	Innovation Level	(AII)	T				
8	Country	(AII)	-				
9	Years Before 1st Return	(AII)	₹				
10	Applied	(AII)	₹				
11	Basic	(AII)	T				
12	Accomplishment Type	Financial F	Y.				
13	Total R&D	(AII)	-				
14	Employee Growth	(AII)	•				
15	Organization Type	(AII)					
	Total HPC Investment	(AII)	-				
17							
				Sum of	Years	Average of	Average of
				Employee	Before 1st	Revenue \$	Profit \$ per
19	Sector	Count		Growth	Return	per HPC \$	HPC \$
20	Academic		12	2	1.8	37.4	70.8
21	Government		4	10	1.4	9.2	3.9
22	Industry		51	1,157	1.9	462.4	36.4
23	Grand Total		67	1,169	1.9	356.5	38.7

Key Findings: The Financial ROI Model – By Country



	3	Organization Size: People	(AII)	-				
	4	Organization Size in \$M	(AII)	₹				
	5	Organization Size (S,M,L)	(AII)	T				
	6	Industry	(AII)	•				
	7	Innovation Level	(AII)	₹				
	8	Years Before 1st Return	(AII)	T				
	9	Applied	(AII)	T				
:	10	Basic	(AII)	T				
	11	Sector	(AII)	T				
	12	Accomplishment Type	Finan	Υ.	ROI			
	13	Total R&D	(AII)	T				
	14	Employee Growth	(AII)	•				
	15	Organization Type	(AII)	T				
	16	Total HPC Investment	(AII)	T				
	L/							
					Sum of	Average	Average of	Average of
						Years Before	_	Profit \$ per
	19	Country	Count		Growth	1st Return	per HPC \$	HPC\$
		China	Count				8.7	
	20			3	30	1.3		5.4
	21	France		4		5.1	621.7	125.0
	22	UK		31	896	1.6		26.7
	23	US		27	243	1.8		49.8
- 1	24	Italy		2		1.0	10.0	7.5
1	25	Grand Total		67	1,169	1.9	356.5	38.7



Pilot Study Results: Innovation

Key Findings: The Innovation Areas For The 141 Innovation Data Examples



Industry	(AII)
Years Before 1st Return	(AII)
Applied	(AII)
Basic	(AII)
Accomplishment Type	Inno√tion
Country	(AII)
Total R&D	(AII)
Organization Type	(AII)

		Sum of Total HPC	Average Years	Average of HPC \$M
Primary Innovation / ROI Area	Count	Investment	Before 1st Return	per Innovation
Better Products	54	\$114 M	1.9	\$4.2 M
Created New Approach	40	\$15 M	1.2	\$0.4 M
Discovered Something New	20	\$46 M	1.8	\$2.7 M
Helped Society	11	\$66 M	1.0	\$6.0 M
Cost Saving	6	\$180 M	1.3	\$2.1 M
Major Breakthrough	5	\$3 M	3.2	\$1.1 M
Helped Research Program	5	\$71 M	1.5	\$14.3 M
Grand Total	141	\$497 M	1.6	\$3.1 M

© 2013 IDC

Key Findings: Investments Per Innovation



5. The average HPC investment per innovation was \$3.1 million.

- Overall \$497 million in HPC investments were made to generate the 141 innovations in the pilot study.
- With many at under \$1 million per innovation.

Key Findings: The New Innovation Index Scores



The average innovation rating = 5.0

- 4.4 for the 67 basic research/major innovations
- 5.5 for the 74 applied research/incremental innovations

10 = One of the top 2 to 3 innovations in the last decade

9 = One of the top 5 innovations in the last decade

8 = One of the top 10 innovations in the last decade

7 = One of the top 25 innovations in the last decade

6 = One of the top 50 innovations in the last decade

5 = It had a major impact and is useful to many organizations

4 = A minor innovation that is useful to many organizations

3 = A minor innovation or only useful to 2 -3 organizations

2 = A minor innovation or only useful to 1 organization

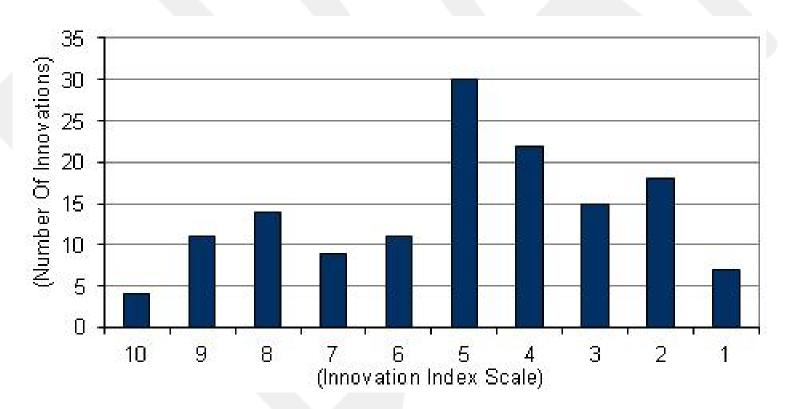
1 = An innovation that is recognized ONLY by experts in the field

Key Findings: The New Innovation Index Scores - For All 141 Innovations



FIGURE 12

HPC Innovation Index Scale Results: All Respondents



N = 141

Key Findings: The Innovation Index By Country



Sector	(All)	T			
Accomplishment 1	Innova	Y]n		
Years Before 1st R	(All)	T			
Jobs Added	(All)	▼			
Total R&D	(All)	₹			
Employee Growth	(All)	₹			
Organization Type	(All)	▼			
Basic/ Applied	(All)	T			
Innovation Level	(All)	₹			
	Count	of	Count of	Average	Average of HPC
Country	Basic		Applied	Innovation Level	\$M per Innovation
China	3	.0	10.0	6.8	12.0
France			4.0	8.5	17.1
India	1	.0		8.0	
UK	43	.0	7.0	3.5	1.1
US	20	.0	48.0	5.6	2.4
Italy			5.0	4.0	0.1
Grand Total	67	n	74.0	5.0	3.1

Key Findings: Success Stories



Note that an additional outcome of this research is an expansive list of HPC success stories

- These can be used to help explain the importance of HPC to funding bodies, key decision makers and the broader public
- IDC is writing up a number of them for broader dissemination

Download the report and models at: www.hpcuserforum.com/ROI



HPC User Forum Update

HPC User Forum Steering Committee



Newest Members:

- Swamy Akapasu, General Motors
- Sharan Kalwani, Fermi Lab
- Keith Gray, BP
- Jysoo Lee, NISN (Korea)
- Suzy Tichenor, ORNL

STEERING COMMITTEE

James Kasdorf

Chairman Pittsburgh Supercomputing Center

Rupak Biswas

NASA Ames Vice Chairman

Earl Joseph

IDC, Executive

Vijay Agarwala

Penn State University

Swamy Akasapu

General Motors

Alex Akkerman

Ford Motor Company

Doug Ball

The Boeing Company

Jeff Broughton

NERSC/Lawrence Berkeley National Lab

Paul Buerger

Avetec

Sharan Kalwani

Fermilab

Chris Catherasoo California Institute of

Technology

Jack Collins

National Cancer Institute

Steve Conway

IDC Research
Vice President

Steve Finn

Cherokee Information Services

Merle Giles

NCSA/University of Illinois

Keith Gray

BP

Doug Kothe

Oak Ridge National Laboratory

Jysoo Lee

NISN, Korea

Paul Muzio

City University of New York

Michael Resch

HLRS, University of Stuttgart

Vince Scarafino

Industry Expert

Suzy Tichenor

Oak Ridge National Laboratory

Recent Meetings



50th HPC User Forum: Boston (Sept. 2013)



51st HPC User Forum: Seoul (October 2013)



2014 HPC User Forum Meetings



April 5-7, 2014 Santa Fe, NM

- Industrial outreach programs
- ROI from HPC investments
- Storage innovation
- x86 processor alternatives
- High performance data analysis
- Computing for national security
- Global exascale initiatives
- IDC market update and forecast



September 15-15,2014: Seattle, WA

International Meetings
Will Be Announced Soon



SC13 HPC Innovation Award Winners

We Are Collecting A Large Set Of HPC ROI Examples



We invite users to submit their examples at: www.hpcuserforum.com/innovationaward/



© 2013 IDC

New HPC Innovation Award Program: www.hpcuserforum.com/innovationaward/





IDC is launching a new program to recognize noteworthy achievements made by users using High Performance Computing (HPC) technologies.

SUBMIT ENTRY HERE

Deadline for Submissions
OCTOBER 30 2013

How winners will be selected

- » All submissions will receive a careful and complete review
- » Submissions must contain a clear description of the dollar value or scientific value received in order to qualify
- » Volunteers from the HPC User Forum Steering Committee will conduct an initial ranking of the submissions (for the list of the

Program Goals

- Showcase success stories involving HPC in science and industry
- Help other users better understand the benefits of adopting HPC and justify HPC investments, especially for SMBs
- Demonstrate the value of HPC to funding bodies
- · Expand public support for increased HPC investments
- If you have one or more HPC success stories you would like to see recognized through our program, we encourage you to complete and submit this application form. Please submit a separate form for each success story that you want considered.

Program Objectives

While there are multiple benchmarks to measure the performance of technical computers, there currently isn't an adequate methodology to evaluate the economic and scientific value HPC systems contribute. The HPC Innovation Excellence Award Program is designed to help close that gap.

The main objectives of the program are as follows:

- Recognize users and their vendors for major HPC-supported achievements in industry, government and academia.
- · Build a large portfolio of quantified ROI success stories to

Sponsors

Gold Sponsor



Silver Sponsors









Bronze Sponsors



Sponsors – Thanks!



Gold Sponsor



Silver Sponsors









Bronze Sponsors





HPC Award Program Goals



#1 Help to expand the use of HPC by showing real ROI examples:

- Expand the "Missing Middle" SMBs, SMSs, etc. by providing examples of what can be done with HPC
- 2. Show mainstream and leading edge HPC success stories

#2 Create a large database of success stories across many industries/verticals/disciplines

- To help justify investments and show non-users ideas on how to adopt HPC in their environment
- Creating many examples for funding bodies and politicians to use and better understand the value of HPC → to help grow public interest in expanding HPC investments
- For OEMs to demonstrate success stories using their products

Users Have to Submit the Value of the Accomplishment



Users are required to submit the value achieved with their HPC system, using 3 broad categories, following a very specific set of guidelines:

- a) Dollar value of the HPC usage
 - e.g., made \$\$\$ in new revenues, saved \$\$\$ in costs, made \$\$\$ in profits, etc.
- b) Scientific or engineering accomplishment
 - e.g. discovered how xyz really works, develop a new drug that does xyz, etc.
- c) Value to society as a whole
 - e.g. ended nuclear testing, made something safer, provided protection against xyz, etc.

... and the investment in HPC that was required

The Judgment Process -- Clear, Fair And Transparent



The ranking of the accomplishments are done by only HPC USERS, following very specific rules.

A three step process is proposed:

- First the submission has to be complete with a clear "value" shown
 - A number of the submissions were good, but needed a little more information – we have invited them to apply for the fall award
- Secondly, an assessment is made to see that it is a realistic assessment of the value/returns
 - By the HPC User Forum Steering Committee
- 3. Then in cases where the value isn't clear, or a deeper technical depth is required -- the final evaluation is by experts in the specific area/discipline

The Winners At SC13



Site	Lead	Area	Country
Imperial College London & NAG	NAG Hector CSE Team	Innovation	U.K
Spectraseis Inc, Denver, USA, & CADMOS, Univ. of Lausanne, Switzerland	Igor Podladtchikov & Yury Podladchikov	Both	U.S./ Switzerland
HydrOcean / ECN	David Le Touzé	Innovation	France
The Procter and Gamble Company	Kelly L. Anderson	Innovation	U.S.
Southern California Earthquake Center	SCEC Community Modeling Environment Collaboration	Innovation	U.S.
GE Global Research	Aero Acoustics team	Innovation	U.S.

© 2013 IDC

The Winners At SC13



Site	Lead	Area	Country
Queen Mary University of London and, NAG	NAG Hector CSE Team	Innovation	U.K
EDISON Project - KISTI/NISN	Dr. Kumwon Cho	Both	S.Korea
Facebook	Avery Ching	Innovation	U.S.
Ford Werke GMBH	Dr. Burkhard Hupertz, Alex Akkerman	Innovation	Germany
Intelligent Light	Dr. Earl P.N. Duque	Innovation	U.S.
Oak Ridge National Lab		Innovation	U.S.
Princeton University	Dr. William Tang	Innovation	U.S.
GE Global Research	Dr. Masako Yamada	Innovation	U.S.

© 2013 IDC

The Trophy For Winners





HPC Users – The Next Submission Deadline is April 15th



We invite users to submit their ROI / achievement examples

at:

www.hpcuserforum.com/innovationaward/



In Summary




CUSTOMER NEEDS AND STRATEGIES



Buyer Insights: ROI Is Becoming More Important for Obtaining Funding



Advancing Science and National Security May No Longer Be Enough



- The Cold War arms race is becoming an economic race
- HPC is a proven accelerator of economic competitiveness
- High-end supercomputers can cost \$200-500 million.
- ROI can be a scientific advance or corporate profit, new jobs
- More large HPC centers have industry outreach programs
- IDC's HPC ROI pilot study for DOE quantified 208 examples

Buyer Insights: The Exascale Race Is Off and Running



The Outcome Could Shift Global HPC Leadership Positions



- Some original goals (e.g., 20MW) will be pushed back beyond 2020.
- The U.S. effort has been slow to ramp up
- Software will be at least as important as hardware
- Will the extreme high end split off from mainstream HPC?

Buyer Insights: High Performance Data Analysis (HPDA) Will Transform HPC



Architectures Will Need to Shift Away from Extreme



- Static searches will give way to dynamic pattern discovery
- 67% of surveyed HPC sites are running big data workloads
- HPDA includes data-intensive simulation & advanced analytics
- Most HPDA work will happen on clusters, but not everything
- Data movement is a big challenge
- Storage vendors will benefit

Essential Guidance: General



- Existing major challenges will remain inadequately addressed:
 - Weak application performance improvements
 - Highly parallel programming
 - System imbalance (the "memory wall")
 - Power and space usage
 - Software licensing costs
 - Ease-of-use dealing with the growing system complexity
- HPC server growth will continue to outpace enterprise server growth through 2016
 - The HPC community will need to present strong ROI cases to compete for pressured government budgets



Essential Guidance



Major Customer Pain Points = Opportunity Areas For Vendors

New challenges affecting HPC data centers -- the increase in CPUs, heterogeneous processing, server units and data is creating significant IT challenges in:

- Managing HPC system complexity
- Balancing user needs & peak/Linpack performance expectations
- Managing data volumes and types
- Specifying and managing storage
- Planning for power/cooling and space
- Application scaling and hardware utilization
- Making optimal use of new processor and system designs
- Finding the appropriate role for private/public cloud computing

In Conclusion: Why HPC Is Projected To Keep Growing



- 1. The low half of the market is finally back to a recovery mode
- 2. It has become a competitive weapon
- 3. Governments view HPC leadership as critical
 - For national pride, but more importantly for economic prosperity
 - It use to be 1 large supercomputer now its multiple ones
- 4. There are very critical HPC issues that need to be solved
 - Global warming, alternative energy, safe NE, financial disaster modeling, healthcare, homeland security, ...
 - And 3D movies and large scale games are fun
- 5. The combination of big data and HPC is creating many new opportunities
- 6. At the same time, "live" science and "live" engineering costs have escalated
 - And time-to-solution is months faster with simulations

Questions?



Please email: hpc@idc.com

Or check out: www.hpcuserforum.com

